61" LEONARDO **CAST IRON SLIPPER TUB**

Cat. No. CTSN61B





- L: 61-3/8"
- W: 30-1/2"
- H: $23-\frac{3}{4}$ " - $30-\frac{3}{8}$ " (from floor to top of tub)

Water depth: 16-7/3" to top of tub Water depth: 13" to overflow

The following is red CTSN61B tubs: •Faucet: #4602, 460 •Freestanding Bath S •Leg Tub Drain: #55	4 or 7082 Supplies: #4502
Note To prevent the accumulation of standing water under your tub base we recommend using a bead of silicone between the base and the floor.	
Gallon Capacity: Shipping Weight:	42 477 lbs.

Features:

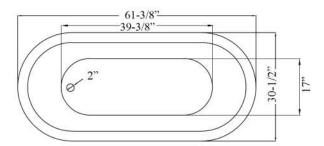
- ► Inside finish is white enamel
- ► No faucet hole
- ► Continuous rolled rim
- ▶ Pre-drilled overflow hole
- ► Tub exterior is white (epoxy)
- ► Cast iron pedestal
- Tub is thoroughly inspected before shipment

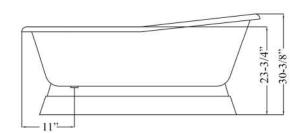


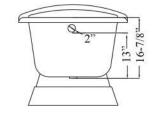
407 lbs.

758 lbs.

Custom Colors Available (inside of tub is always white enamel): Painted bathtubs are considered "special order" and are not returnable \$160 Bisque or Black \$250 Designer Color







Empty Weight:

Filled Weight: